Original Article

Submitted: 22 Jul 2020 Accepted: 7 Dec 2020 Online: 21 Apr 2021

Quality of Life Among Caregivers of Children with Special Needs in Kelantan, Malaysia: The Importance of Psychosocial Mediators

Siti Nor Ismalina Isa¹, Ismarulyusda Ishak², Azriani Ab Rahman³, Nur Zakiah Mohd Saat², Normah Che Din⁴, Syarif Husin Lubis², Muhammad Faiz Mohd Ismail², Nur Riza Mohd Suradi⁵

- ¹ Department of Basic Sciences, Faculty of Health Sciences, Universiti Teknologi MARA, Puncak Alam Campus, Selangor, Malaysia
- ² Biomedical Science Programme, School of Diagnostic & Applied Health Sciences, Faculty of Health Sciences, Universiti Kebangsaan Malaysia, Kuala Lumpur, Malaysia
- ³ Department of Community Medicine, School of Medical Sciences, Universiti Sains Malaysia, Kubang Kerian, Kelantan, Malaysia
- ⁴ Health Psychology Programme, School of Healthcare Sciences, Faculty of Health Sciences, Universiti Kebangsaan Malaysia, Kuala Lumpur, Malaysia
- ⁵ School of Mathematical Sciences, Faculty of Science and Technology, Universiti Kebangsaan Malaysia, Bangi, Selangor, Malaysia

To cite this article: Isa SNI, Ishak I, Ab Rahman A, Mohd Saat NZ, Che Din N, Lubis SH, Mohd Ismail MF, Mohd Suradi NR. Quality of life among caregivers of children with special needs in Kelantan, Malaysia: the importance of psychosocial mediator. *Malays J Med Sci.* 2021;**28(2)**:128–141. https://doi.org/10.21315/mjms2021.28.2.12

To link to this article: https://doi.org/10.21315/mjms2021.28.2.12

Abstract -

Background: Quality of life (QoL) is an important aspect of well-being for the caregivers of children with disability, making it a noteworthy outcome. Little is known about the challenges faced by the caregivers in Asian countries and its association to their QoL. The purpose of this study was to examine a model describing the relationship between sociodemographic and disability-related factors on caregivers' QoL, mediated by the caregivers' psychosocial factors such as perceived stress, coping skills, and social support.

Methods: A cross-sectional study was conducted involving caregivers of children with special needs in Kelantan, a state of Peninsular Malaysia. A total of 383 caregivers completed questionnaires measuring sociodemographics, disability-related factors, psychosocial factors and QoL outcome. Structural equation modelling was performed to examine the relations of the variables in the conceptual model.

Results: In the final model, childcare dependency, caregiver's age, financial support, negative perception of stress and maladaptive coping skills were significant predictors of QoL ($R^2 = 0.65$). Caregiver's age had a direct effect on QoL, while financial support had an indirect effect on QoL via negative perception of stress. Childcare dependency had direct and indirect effects on QoL via negative perception of stress. Higher perceived stress was associated with lower QoL directly and indirectly via maladaptive coping skills. The final model fitted the data well (root mean square error of approximation [RMSEA] = 0.046; CFI = 0.923; $\chi^2/df = 1.798$).

Conclusion: Intervention strategies to improve the QoL of caregivers should target the family unit and take into account the factors of child's disability, demographic and caregiver's psychosocial status.

Keywords: caregivers, children with special needs, psychosocial, quality of life, stress



Malays J Med Sci. 2021;**28(2)**:128–141 www.mjms.usm.my © Penerbit Universiti Sains Malaysia, 2021 This work is licensed under the terms of the Creative Commons Attribution (CC BY) (http://creativecommons.org/licenses/by/4.0/).

Introduction

The term children with special needs (CWSN) refers to children with disabilities or 'special children'. Nowadays, disability and developmental problems in children have become an important health issue with improvements in healthcare (1). Although a nurturing home environment can minimise the impact of impairment and improve a child's independence, it should also be noted that providing the high-quality care required by children with long-term disabilities may impact the health and quality of life (QoL) of caregivers (2). QoL is defined as the individual's perception of their position in life in the context of their culture and value systems in which they live, and in relation to their goals, expectations, standards, and concerns. It is a broad concept incorporating an individual's physical health, psychological state, level of independence, social relationships, personal beliefs and relationship to salient features of the environment (3).

Over the past few years, there has been growing attention given to various social and health dimensions to understand the impacts of child disability on family life, rather than focusing solely on parental psychological health. Researchers have shown that caregivers of children with developmental disabilities are more likely to report chronic illnesses, limited activity, more somatic symptoms, lower levels of general health, and symptoms of depression and higher levels of stress than caregivers of children with typical development (4-5). Caregivers were also reported to experience changes in family relationships, marital relationships and job status (2, 6). Self-stigma and stigma from the community may also disrupt the social life of the caregivers and consequently negatively affect their QoL (7). As much of the available data about the impact of child disability on the parental QoL pertain to Western countries, little is known about the challenges faced by caregivers of CWSN in Asia and its association to their QoL. Moreover, the issue of caregiver burden remains as a hidden issue among family members and communities in Malaysia due to socio-cultural constraints and lack of concern from the respective parties (8). When compared to developed countries, the integration between health, education and social welfare services systems in Malaysia is still weak in helping to reduce the burden of caregivers as well as to improve the QoL of CWSN and their family (1).

In addition, past local studies have shown that the most unmet needs identified among the parents of CWSN was the need for information (97.8%), followed by unmet needs in social support (93.8%), community service (90.3%) and financial support (82.7%) (8). Families who experienced high unmet needs will consequently experience impacts on their QoL (9–10).

Previous studies have shown that the influence of sociodemographic characteristics, medical and psychosocial factors on the healthrelated quality of life (HRQoL) of caregivers is a dynamic process. In addition to direct associations, various conceptual frameworks have been developed to prove that demographic, medical and social variables not only directly, but also indirectly affect the health and well-being of caregivers. Caregivers' HRQoL was found to be either directly or indirectly related with child's age, caregiver's age, marital status and chronic illness (11), number of children in the family (12), gross income (13) and socioeconomic status (14). With respect to child functioning factors, the child's care dependency, number of hours of sleep per night and wearing of diapers were significantly predictive of caregiver's HRQoL (11, 15). Moreover, a recent study also revealed that psychosocial variables are more consistent and powerful factors to HRQoL domains, rather than sociodemographics or the child's functioning (15). There is evidence that psychological wellbeing and HRQoL are mediated or moderated by a number of psychosocial variables such as parental stress, coping strategies and social support. Higher levels of parental stress, more use of maladaptive coping strategies and less social support were all related to lower QoL outcomes (16-18).

Some findings have explained the relationship between predictors of psychological health and OoL in the Malavsian population (19-21), but so far, most studies only explored direct predictors of psychological health and QoL by using traditional statistical analysis approaches such as multiple linear regression and binary logistic regression. Such approaches failed to determine the mediators and indirect pathways that occur between predictors and a caregiver's QoL outcome. The aim of the present study was to develop a comprehensive model to determine the direct and indirect effects of sociodemographics, disability-related factors and psychosocial variables on QoL outcome of the caregivers of CWSN. In this study, the biopsychosocial model has been

chosen as the theoretical framework because it emphasises individual dynamics and focuses on the interconnectedness of the individual's biological, psychological, and environmental and social factors. Meanwhile, the proposed conceptual model is a modification of previous models, in which the factors of this model are appropriate to the population, the paths are not too complex and easier to interpret. Our conceptual model has adapted certain concepts and factors from the caregiving process model (22) and other HRQoL and family functioning models (11, 17). The selected concepts include background/context (sociodemographic factors), child characteristics (disability-related variables), intrapsychic factors (perceived stress), coping factors (coping skills and social support) and outcome (HRQoL and family functioning). The present study hypothesised that sociodemographic and child disabilityrelated factors influenced QoL outcome directly and indirectly through perceived stress. This study also hypothesised that the relationship of perceived stress and QoL outcome was mediated by coping skills and social support. The hypothesised relationships based on the empirical findings and conceptual models from previous research are illustrated in Figure 1.

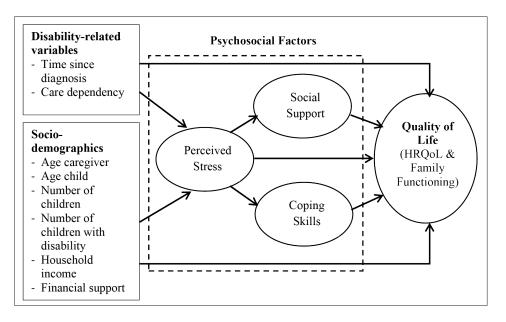


Figure 1. Conceptual model of relationships between sociodemographics, disability-related factors, psychosocial factors and QoL outcome in caregivers of CWSN

Methods

Participants and Setting

We conducted a cross-sectional study of community-based rehabilitation (CBR) centres and schools with special education integration programmes in Kelantan, the most northeastern state of Peninsular Malaysia. Malays are the major ethnic group, which comprises of 95.7% of Kelantan's population, followed by Chinese (3.4%), Indians (0.3%) and others (0.6%). Kelantan has a gross domestic product (GDP) per capita of RM8,273 and a GDP growth of 4.1% in 2010. The state has the lowest level of urbanisation (42.4%) in Malaysia compared to other states (23).

The participants were parents or guardians (herein 'caregivers') of CWSN who registered with the Department of Social Welfare Malaysia and attending the CBR centres or schools with special education integration programmes. The inclusion criteria were as follows: i) those who were primary caregivers - mother or father or other family members who were responsible for caring of CWSN most of the time; ii) those who had a child with the diagnosis of Down syndrome, autism spectrum disorder (ASD), attention-deficit hyperactive disorder (ADHD), developmental global delays. intellectual disability, or specific learning disabilities; iii) their child aged of 18 years old and below and iv) their child stayed at home. Caregivers who were formal caregivers, absent during the study period, and/or demonstrated a severe mental illness were excluded from the study.

We employed a one-stage cluster random sampling method to select the study samples. The main advantage of this sampling method is that it saves cost and traveling time, as the centres are located far from one to another. A simple random sample of CBR centres and schools (clusters) was drawn from each region in the state of Kelantan. All caregivers in the selected CBR centres and schools meeting the criteria were then recruited into the study.

We explained the rationale of the study and obtained the respondents' written consent before they were allowed to answer the questionnaire.

Instruments

A set of structured questionnaires in the Malay version with five sections was used as the research instrument. The collected included background information both sociodemographic and disability-related variables. Sociodemographic variables included age, gender, race, monthly household income, and financial support received for the child and family per month. Disability-related variables included time since diagnosis (duration of disability), reported medical or health problems, types of diagnosis and care dependency. Care dependency was defined as the number of life domains on which their child needs care (eight items: physical, mobility, eating and drinking, medication use, coping with devices/tools, entertaining, contact with other children and education). These items were measured using a scale that ranges from 0 to 8, where 0 indicates that the child does not need support at all and score 8 indicates that the child needs full support (11).

The Perceived Stress Scale 10 items (PSS-10) by Cohen et al. (24) was used to measure the caregivers' perceived stress. The questions in the PSS-10 ask about feelings and thoughts during the last month. PSS-10 has been validated by some local researchers who found that this scale is comparable to the original version for identifying stress in the Malaysian population (25). Exploratory factor analysis (EFA) showed that two factors have been extracted from this questionnaire. The first factor has six items (items 1, 2, 3, 6, 9 and 10) showing negative or stress perceptions, while four more items (items 4, 5, 7 and 8) show positive perceptions or control factors. A higher score on negative perception indicates higher perceived stress, while a higher score on the positive perception indicates lower perceived stress.

The Brief COPE inventory by Carver (26) was used to measure coping skills of the caregivers. Coping styles are classified into 14 subscales: i) self-distraction; ii) active coping; iii) denial; iv) substance use; v) use of emotional support; vi) use of instrumental support; vii) behavioural disengagement; viii) venting; ix) positive reframing; x) planning; xi) humour; xii) acceptance; xiii) religion and xiv) self-blame. The Brief COPE scale was translated from the original version in English into the Malay language and showed fairly good reliability and validity (27). Based on the evidence that these coping factors tend to be either be generally adaptive or problematic (28), some previous studies have used EFA to group subscales into two coping strategies, namely adaptive versus maladaptive coping (29). Adaptive strategies include the subscales of active coping, planning, positive reframing, acceptance, religion, humour, use of emotional support and use of instrumental support. Maladaptive coping includes subscales of self-distraction, denial, substance use. behavioural disengagement, venting and selfblame (28).

Social support of the caregivers was assessed using the MOS Social Support Survey Scale which consists of two main sections covering structural and functional support (30). The first part (item 1) is a single item structural indicator of social support. This question measures the number of close friends or relatives available to the participants. The second part contains 19 items (items 2 to 20) assessing four dimensions of functional social support that are emotional/informational support, instrumental support, affectionate support and positive social interaction.

QoL outcome of caregivers in this study was measured using the PedsQLTM Family Impact Module (31). PedsQLTM Family Impact Module is a parent-reported method which measures the impact of paediatric chronic medical conditions on the parental HRQoL and family functioning. This multidimensional instrument consists of eight subscales: i) physical functioning; ii) emotional functioning; iii) social functioning; iv) cognitive functioning; v) communication; vi) worry; vii) daily activities and viii) family relationships. The 36 items were rated on a 5-point Likert scale (O = never a problem; 4 = always a problem). Items were reverse-scored and linearly transformed to a O-100 scale (0 = 100; 1 = 75; 2 = 50; 3 = 25; 4 = 0) such that higher scores indicate better functioning (less negative impact). The original version of PedsQLTM Family Impact Module was translated into the Malay language and showed that the internal consistency reliability of all domains was above Cronbach's alpha of 0.7 (32).

Statistical Analysis

Descriptive statistics were calculated for all variables in the dataset. Correlation analyses were used to explore the strength of the relationship between the study variables. Structural equation modelling (SEM) using the analysis of moment structures (AMOS) version 21.0 software was performed to test hypotheses outlined in the conceptual model and to test whether the conceptual model fitted the data. This analytic approach involved a 2-step process. In the first step, confirmatory factor analysis (CFA) was used to test the validity and reliability of the measurement model of latent constructs. The second step focused on testing hypotheses about relationships among the variables in the structural model using path analysis. A parsimonious model is preferred in path analysis (33); therefore, only the significant correlations of the variables were taken into consideration when the initial hypothesised path model was developed. Several fit indices were considered to determine the goodness-of-fit of the measurement and structural model. The statistics included the root mean square error of approximation (RMSEA), with a desired value of less than 0.08, the comparative fit index (CFI) with desired values of greater than 0.90 and the χ^2 /df with a desired value of less than 3.0 (34). The final evaluation of the hypothesised model was made by examining the fitness criteria, and the model was re-specified and re-modified to obtain acceptable model fit. After obtaining the final structural model, the significance (*P*-value) of the direct, indirect and total effects of all the factors on QoL were calculated using a bootstrapping procedure in the modelling analysis. We used an alpha of 0.05 for the significance level.

Results

Characteristics of Participants

Demographics and disability-related variables are presented in Table 1. A total of 405 caregivers of CWSN were asked to participate in the study, of which 383 (94.6%) completed the questionnaires and were available for analysis. The mean age of the caregivers was 45.6 (SD = 9.40) years old and ranged from 18 to 75 years old. Almost all of the participants were the children's biological parents (93%), of which 77% were female. Their median monthly household income was Ringgit Malaysia (RM)800, with minimum and maximum incomes of RMo and RM11,000, respectively (USD1 = RM4.08). In terms of child diagnosis, most of the children were children with intellectual disability (36.8%) and children with Down syndrome (35.8%).

Table 1. Characteristics of caregivers and their CWSN (n = 383)

Characteristics	Mean (SD)	n (%)
Sociodemographic variables		
Age caregiver (years)	45.6 (9.40)	
Relationship to the child Father/Mother Grandfather/Grandmother Siblings Others		356 (93.0) 5 (1.3) 11 (2.9) 11 (2.9)
Gender (female)		295 (77.0)
Marital status Married Not married		344 (89.8) 39 (10.2)
Number children per family One to five > Five		234 (61.1) 149 (38.9)
		(continued on next page)

Original Article | QoL among caregivers of special needs children

Characteristics	Mean (SD)	n (%)
Number children with disability One ≥ Two		337 (88.0) 46 (12.0)
Monthly household income (RM) ≤ 2000 > 2000	800.0 (1000.00) ^a	323 (84.3) 60 (15.7)
Financial support (RM)	150.0 (0.00) ^a	361 (94.3)
Age child (years)	11.7 (4.29)	
Gender child (boys)		238 (62.1)
Disability-related variables		
Time since diagnosis (years)	7.9 (4.83)	
Types of diagnosis Down syndrome ADHD Autism/ASD Global developmental delay Intellectual disability Specific learning disabilities		137 (35.8) 17 (4.4) 35 (9.1) 30 (7.8) 141 (36.8) 23 (6.0)
Care dependency*	14.0 (23.00) ^a	

Notes: a median (IQR); * scale 0-8 (high score representing high dependency)

Correlation Between Variables

The strongest correlation was shown between negative perception of stress and QoL outcome (r = -0.642, P < 0.001). The higher the level of negative perception of stress, the lower the level of HRQoL and family functioning of caregivers. A moderate negative correlation was shown between maladaptive coping and QoL (r = -0.439, P < 0.001). Higher use of maladaptive coping had a correlation with lower levels of HRQoL and family functioning. A moderate correlation was also shown between negative perception of stress and maladaptive coping (r = 0.411, P < 0.001), which means that the higher the level of negative perception of stress, the higher the use of maladaptive coping. Correlations between the study variables are presented in Table 2.

Variables	Perceived stress – negative perception	Perceived stress – positive perception	Adaptive coping	Maladaptive coping	Structural social support	Functional social support	QoL (HRQoL & family functioning)
1. Age child	-0.052	0.101*					0.016
2. Age caregiver	-0.141**	0.075					-0.067
3. Number children with disability	0.064	-0.021					-0.073
4. Number of children	-0.046	-0.048					-0.015
5. Monthly household income	-0.089	0.077					0.097
6. Financial support	0.095	-0.113^{*}					-0.127^{*}
7. Care dependency	0.126*	-0.136^{*}					-0.219^{**}
8. Time since diagnosis	-0.084	-0.002					0.007
9. Perceived stress – negative perception	1	-0.361**	0.161**	0.411**	-0.187**	-0.073	-0.642**
10. Perceived stress – positive perception		1	-0.239**	-0.103*	0.079	0.008	0.302**
11. Adaptive coping			1				-0.129^{*}
12. Maladaptive coping				1			-0.439**
13. Structural social support					1		0.161**
14. Functional social support						1	0.026
15. QoL (HRQoL & family functioning)							1

Malays J Med Sci. 2021;**28(2)**:128–141

134 www.mjms.usm.my

Effects of Sociodemographics, Disability-Related Factors and Psychosocial Factors on QoL

Based on the literature review and results from the correlation analysis in this study, the initial hypothesised model was developed as illustrated in Figure 2. The initial hypothesised structural model did not result in a good fit to the data (RMSEA = 0.052; CFI = 0.896; χ^2/df = 2.039). After considering the results of the initial hypothesised model and theoretical issues, some modifications were made. Figure 3 illustrates the final structural model that achieved acceptable fit indices (RMSEA = 0.046; CFI = 0.923; χ^2/df = 1.798). Several significant direct and indirect effects of demographic, disability-related and psychosocial variables on QoL were found. In the final path model, child's care dependency, caregiver's age, financial support, negative perception of stress, and maladaptive coping skills showed significant total effects on QoL. The direct, indirect, and total effects of factors on QoL were calculated using the path analysis. For example, the impact of negative perception of stress on QoL involves 1 direct path (β_9) and 1 indirect path ($\beta_{10} \times \beta_{11}$). The total effect (β_T) was estimated by summating the direct effect and the indirect effects [($\beta_9 + (\beta_{10} \times \beta_{11})$] (Figure 3).

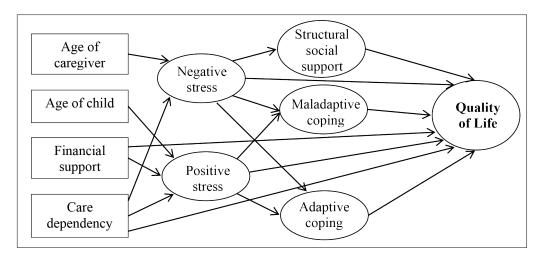


Figure 2. Initial hypothesised structural model with 17 pathways. Model fit indices RMSEA = 0.052; CFI = 0.896; $\chi^2/df=2.039$

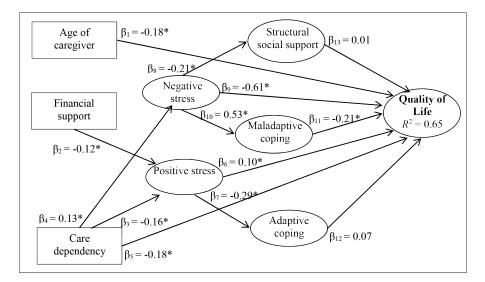


Figure 3. Final structural model of factors predicting QoL of caregivers of CWSN. Model fit indices RMSEA = 0.046; CFI = 0.923; $\chi^2/df=1.798$. * *P* < 0.05

Negative perception of stress was the strongest predictor of QoL of the caregivers (β_{T} = -0.72). An increase in the negative perception of stress (higher perceived stress) was associated with an increase in the use of maladaptive coping and a decrease in QoL directly and indirectly through maladaptive coping. Increased use of maladaptive coping was associated with decrease in QoL ($\beta_{\rm T}$ = -0.21). Care dependency had a significant direct effect on QoL as well as indirect effect on QoL via negative and positive perception of stress ($\beta_{\rm T} = -0.29$). Higher levels of childcare dependency were associated with lower QoL among caregivers directly and indirectly via negative and positive perception of stress. Sociodemographic variables such as

age of caregiver and financial support also were significantly affecting QoL of the caregivers. Age of caregiver had only a significant direct effect on QoL ($\beta_{\rm T}$ = -0.18), as older age was directly associated with poorer QoL. Financial support did not directly affect QoL. Higher reported financial support was associated indirectly with lower QoL via positive perception of stress (higher perceived stress) ($\beta_{\rm T} = -0.01$). Additionally, the final model showed that structural social support, positive perception of stress, and adaptive coping had non-significant total effects on QoL. The direct, indirect, and total effects of the sociodemographic, disabilityrelated and psychosocial factors are shown in Table 3.

Table 3. Direct effect, indirect effect and total effect (standardised regression coefficients) of all factors in the final structural model

Path relationships	Direct effect (β)	Indirect effect (β)	Total effect ($\beta_{\rm T}$)
Financial support \rightarrow Positive stress	-0.12^{*}		-0.12*
Financial support \rightarrow Adaptive coping		0.03*	0.03*
Financial support \rightarrow QoL		-0.01*	-0.01*
Care dependency \rightarrow Negative stress	0.13*		0.13*
Care dependency \rightarrow Positive stress	-0.16*		-0.16*
Care dependency \rightarrow Structural social support		-0.03*	-0.03*
Care dependency \rightarrow Adaptive coping		0.04*	0.04*
Care dependency \rightarrow Maladaptive coping		0.07*	0.07*
Care dependency \rightarrow QoL	-0.18*	-0.11^{*}	-0.29*
Age of caregiver \rightarrow QoL	-0.18*		-0.18*
Negative stress \rightarrow Maladaptive coping	0.53*		0.53*
Negative stress \rightarrow Structural social support	-0.21^{*}		-0.21^{*}
Negative stress \rightarrow QoL	-0.61*	-0.11^{*}	-0.72*
Positive stress \rightarrow Adaptive coping	-0.29*		-0.29*
Positive stress \rightarrow QoL	0.10*	-0.02	0.09
Adaptive coping \rightarrow QoL	0.07		0.07
Maladaptive coping \rightarrow QoL	-0.21^{*}		-0.21*
Structural social support \rightarrow QoL	0.01		0.01

Notes: **P* < 0.05; The bold path relationships are the significant total effects of the variables on QoL for the final structural model

Discussion

In this study, a single comprehensive model for determining the direct and indirect relationships between sociodemographics, child disability-related and psychosocial factors with caregivers' QoL has been tested using structural equation modelling. The framework of the initial hypothesised model was based on a conceptual model derived from Western studies (11, 16– 17, 22). The final model fitted the data well but appeared to be slightly different from our conceptual model. In the final model, childcare dependency, age of caregiver, financial support, negative perception of stress and maladaptive coping had significant direct and/or indirect relationships with the QoL of caregivers.

Within the disability-related factor, care dependency was the most important predictor with the QoL of caregivers. It influenced QoL both directly and indirectly through perceived stress. An increase in the level of children's dependency on caregivers for care, leads to a lower QoL of their caregivers, directly and indirectly through its effect on caregivers' stress. High childcare dependency was found to have increased the stress level of caregivers which in turn declined their QoL outcome. Qualitative findings have explained our finding that longterm dependence of the child on the caregivers can cause emotional stress, fatigue, sleep disorders and limited time which affect the QoL of caregivers (2, 35).

The current study has also revealed issues that have rarely been discussed in past studies. Two sociodemographic factors, specifically the age of caregiver and financial support, were found to have relationship with the caregiver's QoL directly or indirectly. Age of caregiver had a direct negative effect on QoL, indicating older caregivers had lower levels of QoL. This finding is in accordance with a study in South Korea which similarly found older caregivers reported lower life satisfaction. The growing needs of children with disabilities and the worsening physical health of the caregivers as their age increases, coupled with fatigue due to long periods of care, ultimately caused a decline in life satisfaction amongst the caregivers (36). Interestingly, our study found that the financial support received by family caregivers had an indirect negative effect on QoL through perceived stress. In general, every child with special needs in Malaysia who attends the special education programme in schools or the CBR programme, receives a monthly allowance of RM150 per month from the government. However, some caregivers who reported receiving higher financial assistance were those who have more than one disabled child, were single mothers or from poor families who also received other financial assistance provisions from the Department of Social Welfare or other welfare agencies. Our findings implied that although this group of caregivers received various welfare assistance, they still felt it was insufficient to accommodate the lives of their families, and thus felt greater stress. Inadequate public financial assistance is a common issue affecting the QoL of the families of children with disabilities (37).

Furthermore. concerning caregivers' psychosocial factors, perceived stress was found to be the key mechanism of the caregivers' QoL outcome. Caregivers' perceived stress affected QoL outcome both directly and indirectly through maladaptive coping skills. It also mediated the relationship of childcare dependency and financial support and QoL outcome. Nevertheless, the current study did not find significant relationship between social supports and QoL. The current study suggests that the higher the stress felt by the caregivers due to childcare dependency and financial pressure, the more they use adaptive and maladaptive coping strategies. However, the final model showed that only caregivers who use maladaptive coping had significant effect on declining of QoL outcome. Previous research found that maternal use of avoidant coping mechanisms such as distraction and disengagement was associated with increased levels of maternal depression and anger and also lower level of maternal well-being (38). On the other hand, use of cognitive/positive reframing (adaptive coping) was related with higher levels of maternal well-being and increased positive parental experience associated with raising a child with disability (38-39). The results of our study implied that the caregivers who had lower QoL were those who could not manage to adapt with the stress successfully. Hence, the development of supports that focus specifically on the development of positive coping skills is crucial to these caregivers in order to help them deal with the stress, thereby enhancing their OoL.

Several limitations of this study should be noted. Firstly, although the present study has included a considerable number of caregivers, the caregivers were drawn from only one state

in Malaysia and belonged to the Malay ethnicity. Therefore, our results are not representative of the entire group of caregivers of CWSN in Malaysia who consists of different ethnic groups. Secondly, cross-sectional design was used in this study which does not allow inferences about causality. Therefore, relationships between QoL outcome and other variables should be interpreted with caution, and causality cannot be assumed. Thirdly, it is also important to note that assessment of the current study was based upon caregivers' self-report and some of illiterate caregivers were interviewed, thus the results might be biased by individual response styles. Caregivers also were more likely to deny their stress and minimise their problems with HRQoL and family functioning, which might lead to underestimation of the negative impact of their child's disability on them. Expectations of those illiterate caregivers who were interviewed might be lower, rather than them willingly reporting the problems, which could underestimate the impact of the disability. Notwithstanding these limitations, the results of the present study give more insight into the dynamics of caregivers' QoL, especially in the context of the Asian population.

Conclusion

This study highlights the importance of biopsychosocial factors on the HRQoL and family functioning of caregivers. The final structural model revealed that older caregivers were directly associated with lower QoL. Caregivers who received greater financial support were associated with lower QoL indirectly via caregiver's perceived stress. Childcare dependency also had both direct and indirect negative effects on QoL via caregivers' perceived stress. Meanwhile, perceived stress (negative perception) had direct and indirect negative effects on QoL via maladaptive coping.

The final model produced by this study can be tested and confirmed in future studies by involving larger sample sizes and covering every state in Malaysia. It is recommended that future work would benefit from access to a larger and more varied pool of participants to enhance its generalisability. In practice, interventions using family-centred models should be emphasised and extensively implemented by healthcare, education and other service providers who deal with CWSN. Greater emphasis should be placed on caregivers who have higher risk of stress, such as caregivers of children with more severe disabilities, older caregivers, and those coming from poor families.

Acknowledgements

We gratefully to acknowledge the Department of Social Welfare and Ministry of Education Malaysia for their approval in allowing us to conduct this study at the CBR centers and schools in the state. Special thanks went to all caregivers, CBR trainers and school teachers for their cooperation in this study.

Ethics of Study

This study was approved by the Universiti Kebangsaan Malaysia Research Ethics Committee, Department of Social Welfare Malaysia, Ministry of Education Malaysia and the Kelantan State Education Department.

Conflict of Interest

None.

Funds

This study was funded by the Fundamental Research Grant Scheme (FRGS) (Grant number: FRGS/2/2014/SS02/UKM/02/2) of the Ministry of Education Malaysia (Higher Education Department).

Authors' Contributions

Conception and design: SNII, II, NCD Analysis and interpretation of the data: SNII Drafting of the article: SNII Critical revision of the article for important intellectual content: II, AAR, NZMS, NCD, SHL, NRMS Final approval of the article: AAR, NZMS, NCD, NRMS Provision of study materials or patients: AAR

Statistical expertise: II, NZMS, SHL, NRMS Obtaining of funding: SNII, II

Administrative, technical, or logistic support: MFMI

Collection and assembly of data: SNII, MFMI

Correspondence

Dr Siti Nor Ismalina Isa PhD (Universiti Kebangsaan Malaysia) Department of Basic Sciences, Faculty of Health Sciences, Universiti Teknologi MARA, Puncak Alam Campus, Bandar Puncak Alam, 42300 Selangor, Malaysia. Tel: +603 32584881 E-mail: ismalina@uitm.edu.my

References

- Amar HSS. Meeting the needs of children with disability in Malaysia. *Med J Malaysia*. 2008;63(1):1-3.
- Davis E, Shelly A, Waters E, Boyd R, Cook K, Davern M. The impact of caring for a child with cerebral palsy: quality of life for mothers and fathers. *Child Care Health Dev.* 2010;**36(1)**:63–73. https://doi.org/10.1111/j.1365-2214.2009.00989.x
- 3. World Health Organization. WHOQOL user manual: programme on mental health. World Health Organization; 1998. Available at: https:// www.who.int/mental_health/media/68.pdf
- Dabrowska A, Pisula E. Parenting stress and coping styles in mothers and fathers of preschool children with autism and Down syndrome. *J Intellect Disabil Res.* 2010;**54(3)**:266–280. https://doi.org/10.1111/j.1365-2788.2010.01258.x
- Gallagher S, Hannigan A. Depression and chronic health conditions in parents of children with and without developmental disabilities: the growing up in Ireland cohort study. *Res Dev Disabil.* 2014;35:448–454. https://doi.org/10.1016/j. ridd.2013.11.029
- McGrath RJ, Stransky ML, Cooley WC, Moeschler JB. National profile of children with Down syndrome: disease burden, access to care, and family impact. J Pediatr. 2011;159:535–540. https://doi.org/10.1016/j.jpeds.2011.04.019
- Werner S, Shulman C. Subjective well-being among family caregivers of individuals with developmental disabilities: the role of affiliate stigma and psychosocial moderating variables. *Res Dev Disabil.* 2013;**34**:4103–4114. https://doi. org/10.1016/j.ridd.2013.08.029

- 8. Ibrahim MI, Bakar RS, Sukeri S, Rahman AA, Othman A, van Rostenberghe H, et al. The unmet needs among parents of disabled children at support institutions in Kelantan, Malaysia. *Malaysian J Med Heal Sci.* 2019;**15(3)**:74–80.
- Qayyum A, Zainulabdin Lasi S, Rafique G. Perceptions of primary caregivers of children with disabilities in two communities from Sindh and Balochistan, Pakistan. Asia Pacific Disabil Rehabil J. 2013;24(1):130–142. https://doi. org/10.5463/dcid.v24i1.193
- 10. Sjödin L, Buchanan A, Mundt B, Karlsson E, Falkmer T. Do vehicle grants and vehicle adaptations grants promote transport mobility and community access for children with disabilities in Sweden? *Aust Occup Ther J.* 2012;**59(1)**:10–16. https://doi.org/10.1111/j.1440 -1630.2011.00972.x
- Hatzmann J, Maurice-Stam H, Heymans HSA, Grootenhuis MA. A predictive model of Health Related Quality of life of parents of chronically ill children: the importance of care-dependency of their child and their support system. *Health and Qual Life Outcomes*. 2009;7:72–80. https://doi. org/10.1186/1477-7525-7-72
- Harper A, Dyches TT, Harper J, Roper SO, South M. Respite care, marital quality, and stress in parents of children with autism spectrum disorders. *J Autism Dev Disord*. 2013;43:2604– 2616. https://doi.org/10.1007/s10803-013-1812-0
- Raina P, O'Donnell M, Rosenbaum P, Brehaut J, Walter SD, Russell D, et al. The health and wellbeing of caregivers of children with cerebral palsy. *Pediatrics*. 2005;**115(6)**:e626–e636. https://doi. org/10.1542/peds.2004-1689
- Hu X, Wang M, Fei X. Family quality of life of Chinese families of children with intellectual disabilities. *J Intellect Disabil Res.* 2012;**56(1)**:30–44. https://doi.org/10.1111/j.1365 -2788.2011.01391.x
- 15. Marchal JP, Maurice-Stam H, Hatzmann J, van Trotsenburg ASP, Grootenhuis MA. Health related quality of life in parents of six to eight year old children with Down syndrome. *Res Dev Disabil.* 2013;**34**:4239–4247. https://doi. org/10.1016/j.ridd.2013.09.011

- 16. Cramm JM, Nieboer AP. Psychological wellbeing of caregivers of children with intellectual disabilities: using parental stress as a mediating factor. J Intellect Disabil. 2011;15(2):101–113. https://doi.org/10.1177/1744629511410922
- Hsiao CY. Family demands, social support and family functioning in Taiwanese families rearing children with Down syndrome. *J Intellect Disabil Res.* 2014;**58(6)**:549–559. https://doi. org/10.1111/jir.12052
- Peer JW. Coping style as a mediator of stress perception for caregivers of children with developmental disabilities. [PhD thesis]. Detroit: *Wayne State University*; 2011. Available at: https://digitalcommons.wayne.edu/oa_ dissertations/203
- Norizan A, Shamsuddin K. Predictors of parenting stress among Malaysian mothers of children with Down syndrome. *J Intellect Disabil Res.* 2010;54(11):992–1003. https://doi.org/10.1111/ j.1365-2788.2010.01324.x
- 20. Ong LC, Norshireen NAR, Chandran V. Maternal mental health in families of children with spina bifida. *World J Pediatr*. 2011;7(1):54–59. https:// doi.org/10.1007/S12519-011-0246-z
- Isa SNI, Aziz AA, Ab Rahman A, Ibrahim MI, Ibrahim WPW, Mohamad N, et al. The impact of children with disabilities on parent healthrelated quality of life and family functioning in kelantan and its associated factors. *J Dev Behav Pediatr*. 2013;**34(4)**:262–268. https://doi.org/10.1007/ s12519-011-0246-z
- 22. Raina P, O'Donnell M, Schwellnus H, Rosenbaum P, King G, Brehaut J, et al. Caregiving process and caregiver burden: conceptual models to guide research and practice. *BMC Pediatr*. 2004;4:1–13. https://doi.org/10.1186/1471-2431-4-1
- 23. Department of Statistics Malaysia. Population and housing census of Malaysia 2010: population distribution and basic demographic characteristics report; 2015. Available at: https://www.mycensus.gov.my/index.php/ census-product/publication/census-2010/659population-distribution-and-basic-demographiccharacteristics-2010
- Cohen S, Kamarck T, Mermelstein R. A global measure of perceived stress. *J Health Soc Behav.* 1983;24:386–396. https://doi. org/10.2307/2136404

- 25. Al-Dubaai SAR, Alshagga MA, Rampal KG, Sulaimaan NA. Factor structure and reliability of the Malay version of the perceived stress scale among Malaysian medical students. *Malaysian J Med Sci.* 2012;**19(3)**:43–49.
- Carver CS. You want to measure coping but your protocol's too long: consider the brief COPE. Int J Behav Med. 1997;4(1):92–100. https://doi. org/10.1207/s15327558ijbm0401_6
- 27. Yusoff N, Low W, Yip C. Reliability and validity of the Malay version of Brief COPE scale: a study on Malaysian women treated with adjuvant chemotherapy for breast cancer. *Malaysian J Psychiatry*. 2010;**18(1)**:1–9.
- Carver CS, Scheier MF, Weintraub KJ. Assessing coping strategies: a theoretically based approach. *J Pers Soc Psychol.* 1989;56(2):267–283. https://doi.org/10.1037/0022-3514.56.2.267
- 29. Foster A. Traumatic life events and symptoms of anxiety: moderating effects of adaptive versus maladaptive coping strategies. [Master thesis]. East Tennessee State University; 2014. Available at: https://dc.etsu.edu/etd
- 30. Sherbourne CD, Stewart AL. The MOS social support survey. Soc Sci Med. 1991;32(6):705–714. https://doi.org/10.1016/0277-9536(91)901 50-B
- Varni JW, Sherman SA, Burwinkle TM, Dickinson PE, Dixon P. The PedsQL[™] Family Impact Module: preliminary reliability and validity. *Health and Qual Life Outcomes*. 2004;2:55–60. https://doi.org/10.1186/1477-7525-2-55
- 32. Rahman AA, Mohamad N, Musa KI, Ibrahim WPW, Othman A, Aziz AA, et al. A preliminary study on the reliability of the Malay version of PedsQL[™] Family Impact Module among caregivers of children with disabilities in Kelantan, Malaysia. *Malaysian J Med Sci.* 2011;**18(4)**:62–67.
- 33. Byrne BM. Structural equation modeling with AMOS: basic concepts, applications, and programming, second edition. 2nd ed. New York: Taylor & Francis Group; 2010.
- 34. Awang Z. SEM made simple: a gentle approach to learning sructural equation modelling. Bangi, Malaysia: MPWS Rich Publication; 2015.

Original Article | QoL among caregivers of special needs children

- 35. Myers BJ, Mackintosh VH, Goin-Kochel RP. "My greatest joy and my greatest heart ache:" parents' own words on how having a child in the autism spectrum has affected their lives and their families' lives. *Res Autism Spectr Disord*. 2009;**3**:670–684. https://doi.org/10.1016/j. rasd.2009.01.004
- 36. Cho S, Kahng SK. Predictors of life satisfaction among caregivers of children with developmental disabilities in South Korea. Asian Soc Sci. 2015;11(2):154–166. https://doi.org/10.5539/ass. v11n2p154
- 37. de Araújo CAC, Paz-Lourido B, Gelabert SV. Types of support to families of children with disabilities and their influence on family quality of life. *Cience Saude Coletiva*. 2016;**21(10)**:3121–3130. http:// dx.doi.org/10.1590/1413-812320152110.18412016

- Benson PR. Coping, distress, and well-being in mothers of children with autism. *Res Autism Spectr Disord*. 2010;4:217–228. https://doi. org/10.1016/j.rasd.2009.09.008
- 39. Minnes P, Perry A, Weiss JA. Predictors of distress and well-being in parents of young children with developmental delays and disabilities: the importance of parent perceptions. *J Intellect Disabil Res.* 2015;**59(6)**:551–560. https://doi.org/10.1111/jir.12160